# **Gwladys Street CP & Nursery School**



# **NEWSLETTER 17th March 2023**













0151-525-0843

admin.office@gwladysstreet.com

@GwladysStPrim

www.gwladysstreet.or

# **MESSAGE FROM THE HEAD TEACHER**

Dear parents/carers,

A big thank you to everyone who sent their children into school today, following the teacher strikes. We have made sure that they have a lovely day planned, with lots of activities linked to Comic Relief. It was lovely to see the children's 'red noses' on the playground today and thanks to everyone for contributing to our collection buckets. Sadly, our Y6 teachers, Mrs Haslehurst and Mrs Townley Jones are absent at the moment and we are wishing them a speedy recovery.

A big thank you to all of the children who entered Miss Noon's writing competition. I took all of the stories home to read after school this week and I was so impressed! We have some budding JK Rowling's amongst our talented children.

Have a wonderful weekend and we look forward to seeing you all on Monday.

Ms Booth





Click here to view the lunch menu for this half term.





Please click <u>here</u> to view term dates for the school year.

View letters sent home HERE



# **Attendance Matters**

Whole School Target: 97% - This week's Whole school attendance: 90%

Absence—if your child is absent from school you MUST contact the school before 9:00am each day of your child's absence. Failure to make any contact with the school will result in a home visit from staff and Head teacher.

Appointments—should be arranged outside of the school day and if this is not possible, medical evidence should be provided.

Class	Attendance %	<u>Position</u>
India	93%	1st
Russia	92.3%	2nd
New Zealand	91.4%	3rd
China	91%	4th
Caterpillars	90.3%	5th
Kenya	90%	6th
Ladybirds	90%	6th
Japan	89%	8th
Costa Rica	88.2%	9th
Morocco	87.8%	<b>10th</b>
Chile	87.5%	<b>11th</b>
France	86.4%	<b>12th</b>
Butterflies	85.2%	13th
Germany	85%	14th
Australia	83.3%	15th





to the <u>318</u> children who had 100% attendance this week



Download the App to report an absence.

# Congratulations

to Class NEW ZEALAND and INDIA who are our Attendance winners this week. The children will all receive a Golden time activity.

### **Attendance advice for Parents**

Being in school and having the best attendance possible underpins all the many benefits of school for your child, such as their learning, wellbeing and wider development. For some children, attending school every day will be harder than for others. This is why schools, and local councils in some cases, are committed to working together with families to solve problems and support your child's school attendance. The letter attached provides you with some valuable information.

**Guide for parents on school attendance** 

# Perfect Attendance





**KS1 NEW ZEALAND** 



**KS2 INDIA** 





#### Class

**Caterpillars** 

**Butterflies** 

Ladybird

France

German

Australia

**New Zealand** 

Kenya

Morocco

Chile

**Costa Rica** 

India

Russia

China

Japan

#### Name

Florence B

Tia S

Jalin S

Jacob W

Abdullah C M

**Sonny McG** 

**Purity A** 

Elyan A

Maggie C

Eva B

Michelle O

Ana Louiza EA

Holly M

Lena F

Mercie O



Well done to our wonderful




# STARS OF THE WEEK

Your hard work and efforts have not gone unnoticed.




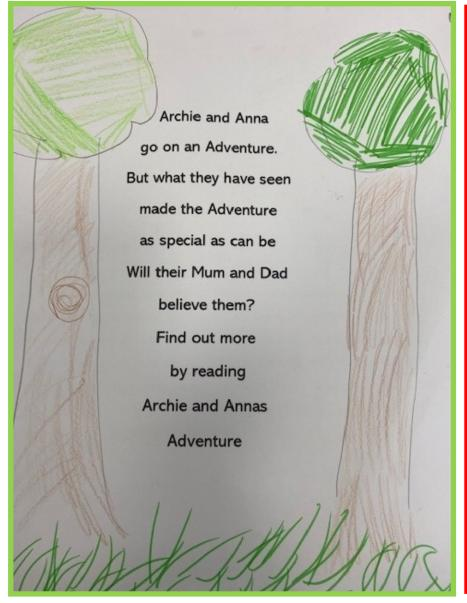




Congratulations to Sophie who won our story writing competition.

I was very impressed that she provided a 'blurb' on the back of her book and how it was organised into chapters!



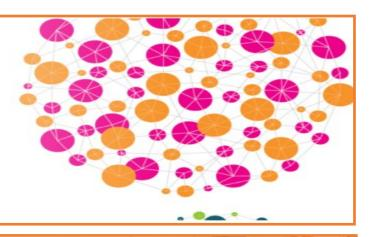


I also really enjoyed reading
'The Misunderstood Dragon' by Layla-May which was beautifully illustrated using the computer.

Keep up the story writing everyone.



# 5 British Science ਦ Week 2023













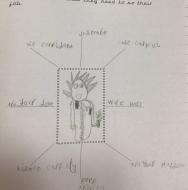




- Draw your idea of what a acientist might took like in the how.

  Add in any equipment that you think they might use.

  Around your image write down the skills that you think that you think that you have a single that you think that they need to so their job.























# **SCHOOL UNIFORM**

Full school uniform must be worn





Exceptions can only be made if you have contacted school in advance.

# **PE TIMETABLE**

Monday: FS2, Yr3 (Kenya)

**Tuesday:** 

Year 5

Wednesday:

Year 2 (New Zealand), Year 4 Swimming, Year 5

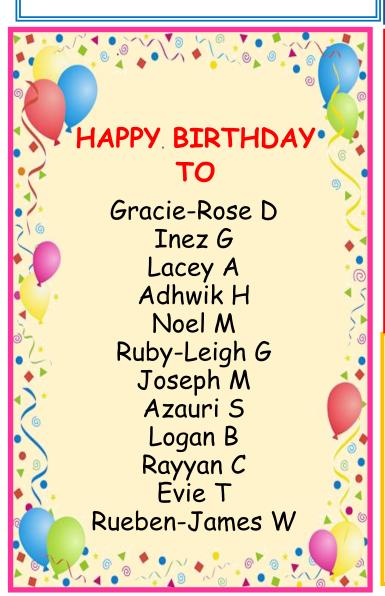
**Thursday:** 

Year 2 (Australia)

**Friday:** 

Year 1, Year 3 (Morocco) Year 6

All children must have their PE kit in school with them on their PE day.





**Family Support** 

Our Calm Central team is here to offer



you

support about any concerns or issues.







# Worried about a child or young person?

If a child or young person is at risk of harm, abuse or neglect please report it to:



# CARELINE

Call 0151 233 3700















Parent
and
Toddler
sessions are
held in school
every
Wednesday
morning
9-10am

Please come and join us with your little one.



Join us every Wednesday from 2.30pm in the Breakfast room for coffee, cake and a chat.

Everyone is welcome.





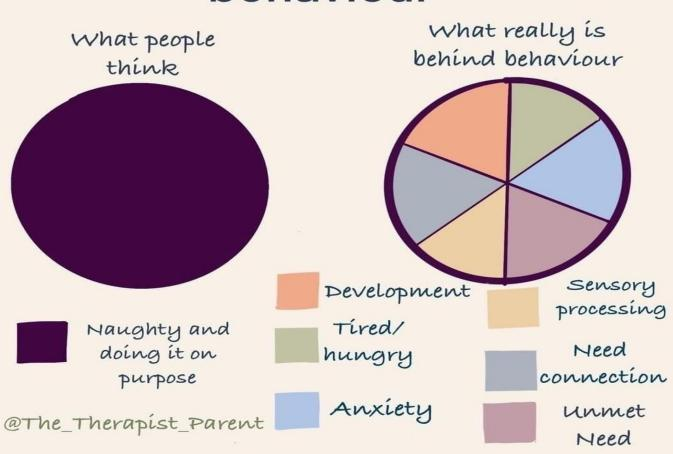
# Click here to find out more information

on **07557339258** or send us a direct message to our Facebook page.





# Reasons for a child's behaviour





# Fine Motor Activities with Tape!

# Pull the Tape!

- Place many strips of tape on a surface or carpet. Criss cross them. Layer them.
- Ask the child to peel off the tape, starting from the topmost pieces and working down to the lower pieces.

## Body Parts Game!

- Have child wear long sleeves and pants.
- Name body parts (knee, hip, hand etc.) and child places tape on top of them.
- Now, call out two body parts in a row and have child peel the tape off.

# Long and Short!

- An adult places both long and short pieces of tape on a surface or carpet.
- The adult calls out a sequence such as "Long, long, short" and the child listens and peels off the correct sizes.

# Plus (+) and Minus (-)

- An adult places plus (+) or minus (-) signs made of tape on a surface.
- The adult calls out a sequence such as "plus, plus, minus" and the child listens and peels off the correct signs.

# Favorite Toy Rescue!

- With the child, choose a favorite toy to rescue. This could be an action figure, a stuffed animal, or a Barbie.
- Wrap tape around the toy. Don't use too much tape so it's not scary.
- Say, "Oh, no! Your toy needs to be rescued from the tape! Can you help?"
- Child unwraps the tape.
- Have the child find another toy to rescue. Take turns saving the toys!

# Gift Wrap!

- Find an object that can be a gift.
- Find paper for wrapping the gift.
- Show the child how to tear tape from a tape dispenser. (He or she may need help to hold the tape dispenser steady or to tear off the tape.)
- Now, wrap the gift and place many pieces of tape onto it.
- Give the gift to someone and ask them to unwrap it! Take turns unwrapping.

#### Feed the Birds!

- An adult places many small pieces of tape on the bottom of a wall (ensure that the tape won't peel the paint).
- Tell the child that the tape is bird food and that the birds are hungry!
- Ask the child to move the pieces of tape from the bottom of the wall to the to top up in pretend trees!
- Yay! Now pretend to be birds and peel the tape off again! Yum yum!